
Assessments of Financial Concern during the COVID-19 Pandemic

Andrea Lawlor, King's University College, Western University Miranda Goode, Ivey School of Business, Western University



Zuzanna Jurewicz, Philippe Wodnicki and Michael Moorhouse, Ivey School of Business, Western University



April 22, 2021



Financial Worry and Assessments of Government Performance

Research Question: How have personal experiences and perceptions of the financial situation affect personalized and generalized financial worries during the COVID-19 pandemic? How do these affect support for government's financial interventions?



Experience (debt, socio-demographics)



Perceptions (opinion, attitudes)



Personalized worry (personal financial situation)



Generalized worry (Canadian economy)

Conceptual Model

Experiential factors \rightarrow personalized financial concern X government approval

Perceptional factors → generalized financial concern → government approval

Hypotheses

H1: At the individual level, financial **experience factors** will drive personalized financial concerns more than **perceptions** about finances.

H2: At the individual level, **perceptions** toward finances will drive generalized financial concerns more than financial **experience factors**.

H3: **Generalized concerns** about financial well-being are more likely to drive general measures of government approval of the financial aspects of pandemic handling than **personalized concerns**.

Conceptual Framework: Financial Worry and Assessments of Government Performance

"How worried are you about the effects of the COVID-19 pandemic on your personal financial situation (personalized) and the Canadian economy (generalized)?" (1-4 scale)

"Many people are struggling" (generalized) / "people who are struggling are like me" (personalized) (1 to 7 scale)

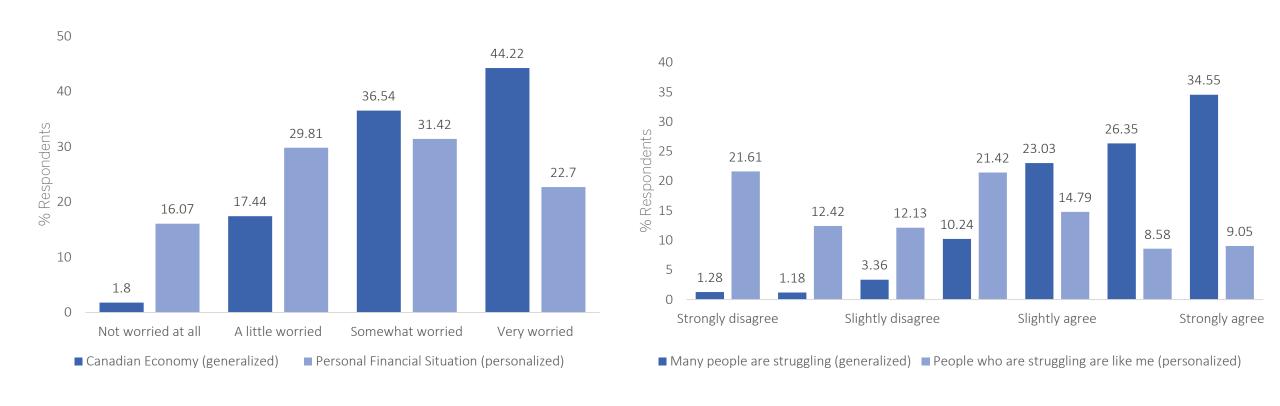


"In general, do you feel the federal government did a good job at handling the financial supports or benefits to individuals during the COVID-19 pandemic" (yes/no)





Generalized vs Personalized Perceptions of Financial Struggle



Assessments of Financial Worry

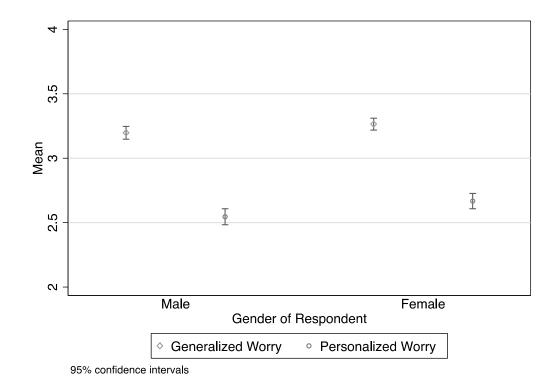
S
0
•
Ħ
<u>Q</u>
O
O
<u></u>
e

xperience

	Worry about	Worry about Personal
	Canadian Economy	Financial Situation
	(1)	(2)
	b/se	b/se
Perceptions of Confidence in Government	-0.202***	-0.147**
	(0.06)	(0.06)
Concerns about debt handling	0.411***	0.093**
	(0.03)	(0.03)
Concerns about Financial Stigmatization	0.014	0.097***
	(0.01)	(0.01)
New Debt Accumulated	0.068*	0.211***
	(0.03)	(0.03)
Gender	0.176*	0.257**
	(0.09)	(0.08)
Income	0.110	-0.237***
	(0.07)	(0.07)
Employment Status	-0.084	-0.141**
	(0.04)	(0.04)
Canadian Born	-0.106	-0.374***
	(0.11)	(0.11)
Children	0.203*	-0.106
	(0.09)	(0.08)
Adjusted R ²	.06	.05
N	2081	2081

Ordered logit models. Cut point constants excluded. p<.05*, .01**, .001***

Assessments of Government Performance

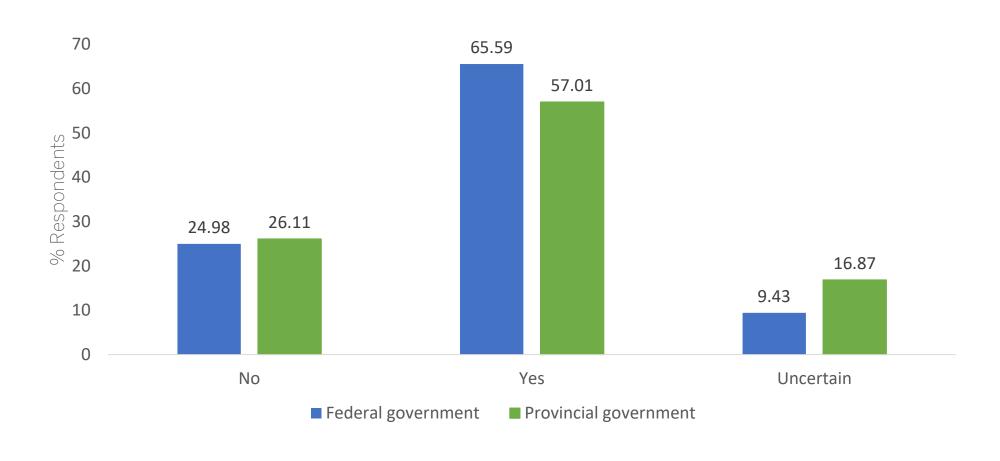


EBW

Low Concern
Perceptions of Concern
Perceptions of Concern
Personalized Worry

95% confidence intervals

Assessments of Government Performance



Assessments of Government Performance

	Approve of	Approve of	Approve of
	Federal Handling	Federal Handling	Federal Handling
	b/se	b/se	b/se
Worry about Canadian Economy	-0.375***		-0.356***
	(0.07)		(0.08)
Worry about Personal Financial		-0.146**	-0.039
Situation		(0.05)	(0.06)
Gender	0.322**	0.293**	0.323**
	(0.11)	(0.11)	(0.11)
Left-Right Self-Placement	-0.179***	-0.195***	-0.179***
	(0.03)	(0.03)	(0.03)
Income	-0.049	-0.103	-0.060
	(0.09)	(0.09)	(0.09)
Education	0.129*	0.135*	0.129*
	(0.06)	(0.06)	(0.06)
News Consumption	0.109	0.067	0.108
	(0.06)	(0.06)	(0.06)
Employment Status	-0.050	-0.042	-0.049
	(0.06)	(0.06)	(0.06)
Constant	2.574***	1.993***	2.636***
	(0.39)	(0.37)	(0.40)
AIC	2135.266	2156.161	2136.847
N	1898	1898	1898

Fixed effects (province) logit models. Province accounts for 7% of variation. p<.05*, .01**, .001***

Discussion

Personal financial worry is driven by experiential factors

Generalized financial worry is driven by perceptional factors (and some experiential factors too)

When controlling for both, generalized financial worry has stronger predictive power than personalized financial worry





Therefore, we might discount the effect of personalized considerations on federal government approval and, eventually, vote choice *Provincial governments?





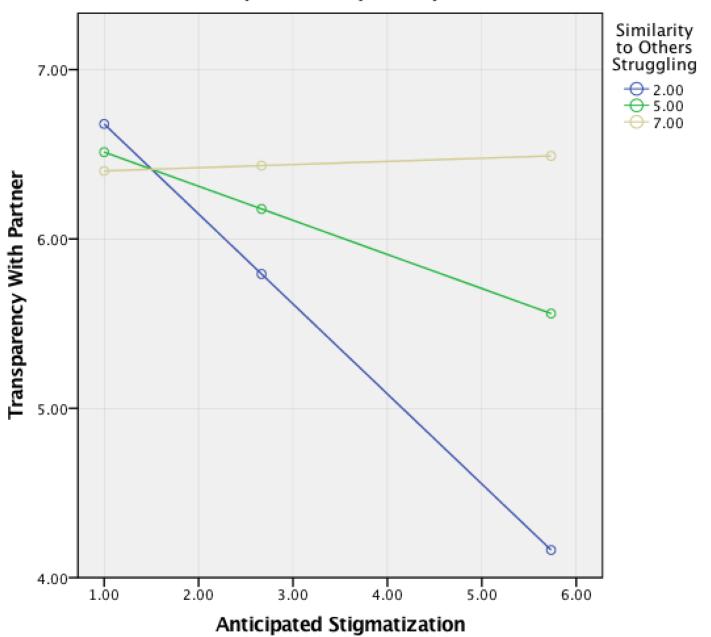


Background

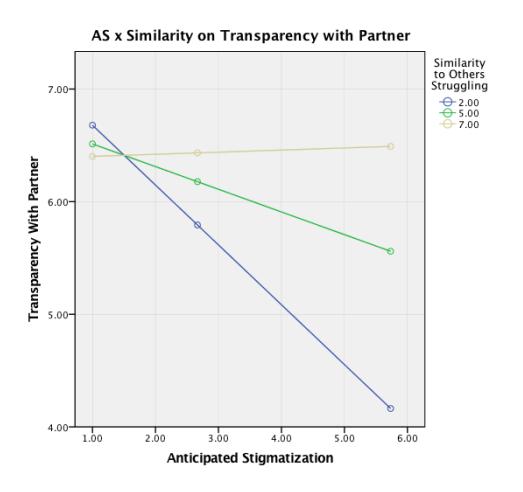
- Anticipated stigmatization leads to decrease in transparency with those in a social circle (Goode et al. 2021), but what about the impact of anticipated stigmatization on transparency with a significant other?
- Those who deal with stigma sometimes find comfort knowing that similar groups exist (Pachankis 2007).
 Can the feeling that similar others are also struggling financially attenuate the impact of anticipated stigmatization on transparency with a significant other?

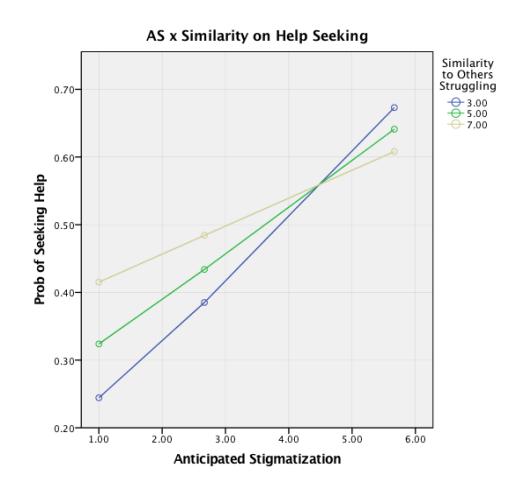


AS x Similarity on Transparency with Partner



Comparing With Willingness to Seek Help.

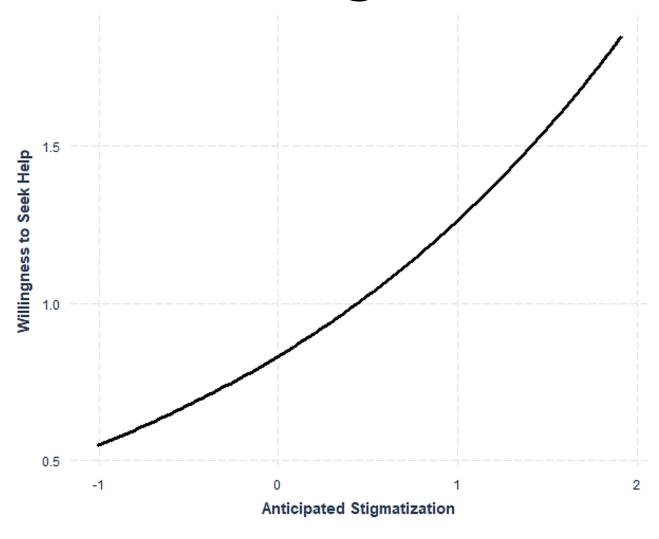




Background

- Help-seeking for debt management
 - Stigma is a barrier to help-seeking (Corrigan, 2004; Hing et al., 2016; Vogel et al., 2007)
 - Debt is seen as controllable (Hayes, 2000) and attributed to personal responsibility (Goode et al., 2021), potentially motivating help-seeking
- Political ideology
 - Conservatism is associated with upholding social hierarchy and status quo (Jost, 2006; Jost et al., 2009), and a tendency to be influenced by social cues (Jost et al., 2018)

Anticipated Stigmatization is positively associated with Willingness to Seek Help



Political Views interact with Anticipated Stigmatization

 Both liberals and conservatives are affected by high Anticipated Stigmatization, but conservatives are less likely to seek help at low levels of Anticipated Stigmatization

